

RESIDENCE

FLOOR

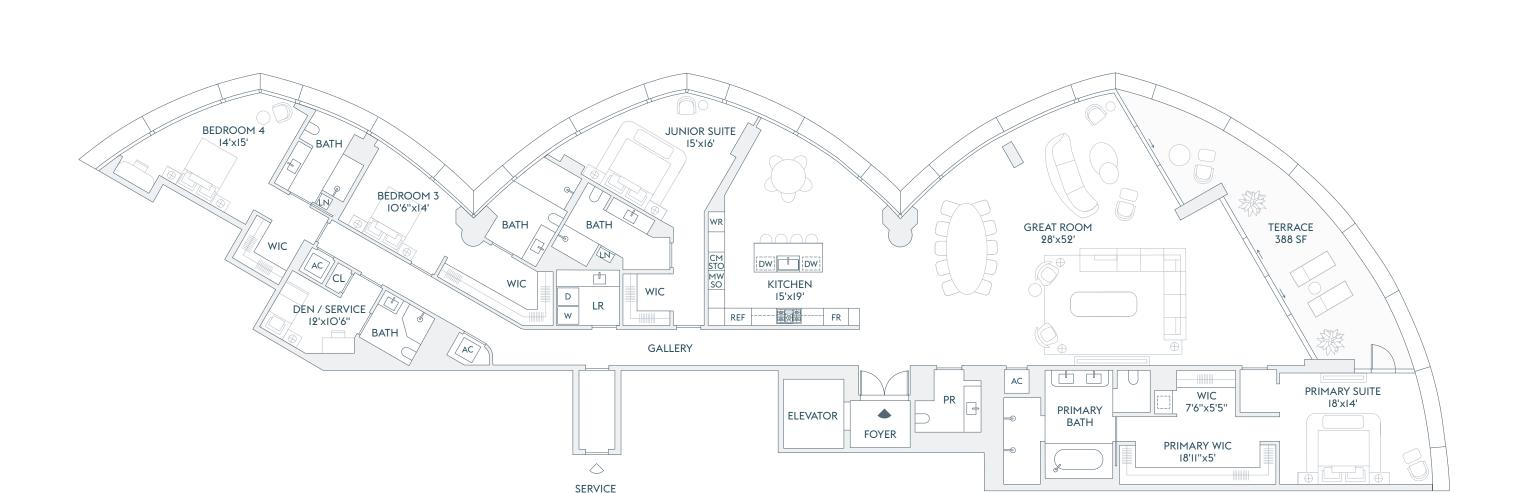
**ENTRY** 

4 BEDROOMS 5 BATHROOMS POWDER ROOM DEN / SERVICE

INTERIOR 4,784 SF | 444 SQM

EXTERIOR 388 SF | 36 SQM

TOTAL5,172 SF | 480 SQM







RESIDENCE

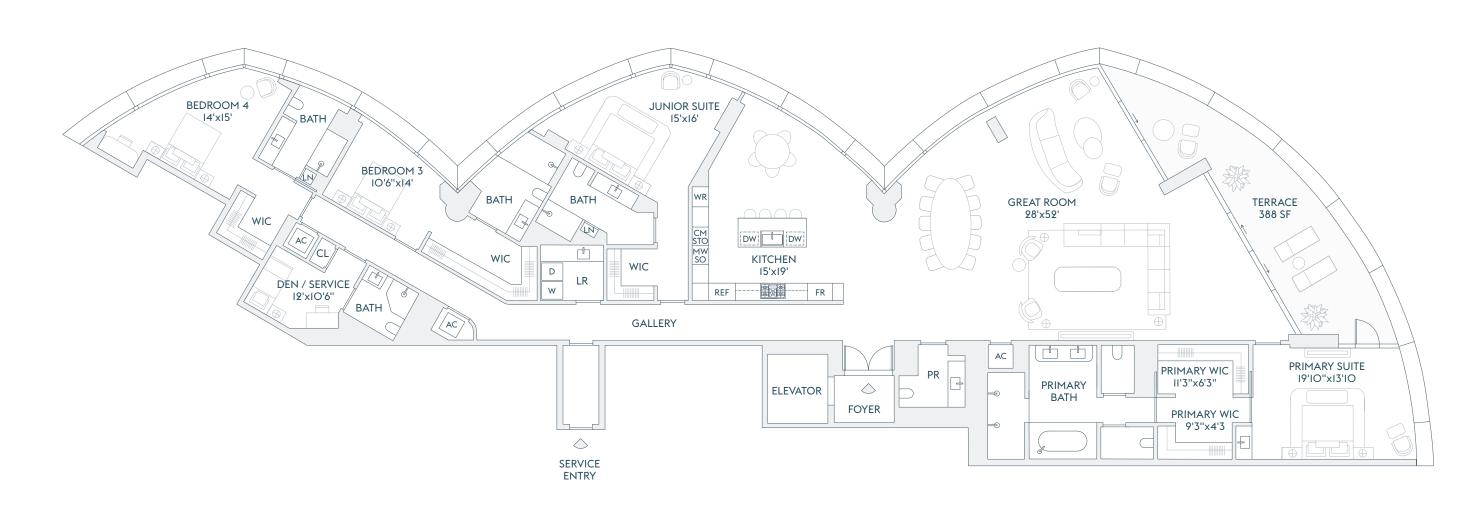
FLOOR

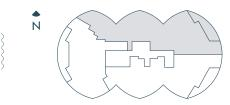
2

4 BEDROOMS 5 BATHROOMS POWDER ROOM DEN / SERVICE INTERIOR 4,784 SF | 444 SQM TOTAL 5,172 SF | 480 SQM

EXTERIOR 388 SF | 36 SQM







#### ALTERNATE PRIMARY BEDROOM



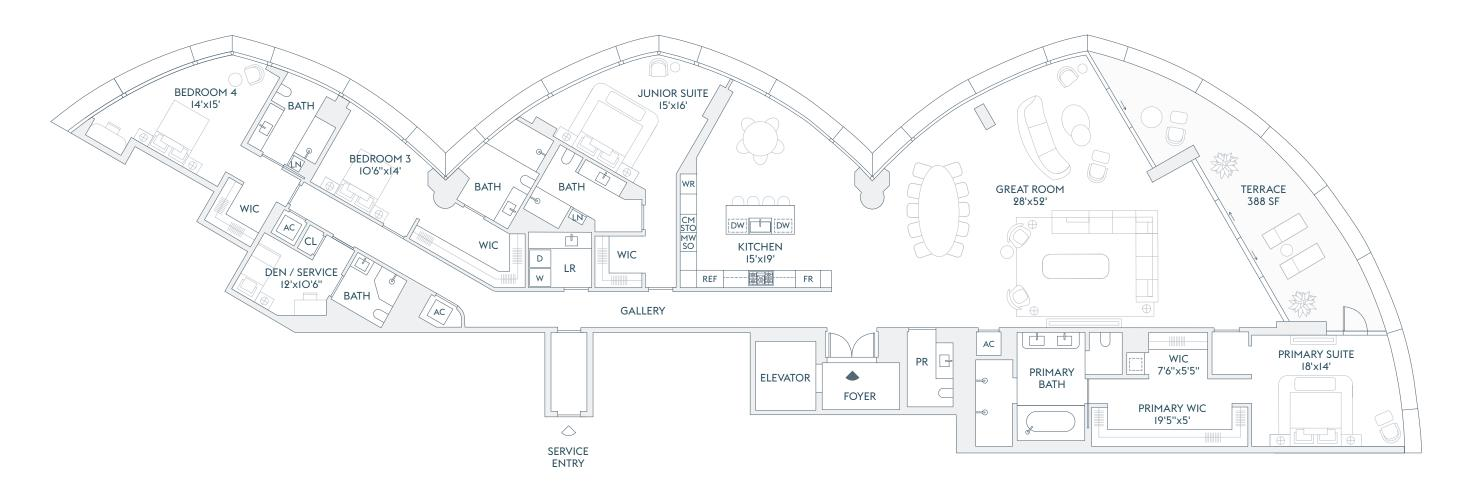
FLOORS

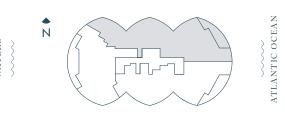
4 BEDROOMS

INTERIOR

TOTAL5,198 SF | 483 SQM









RESIDENCE

FLOORS

A 3-17

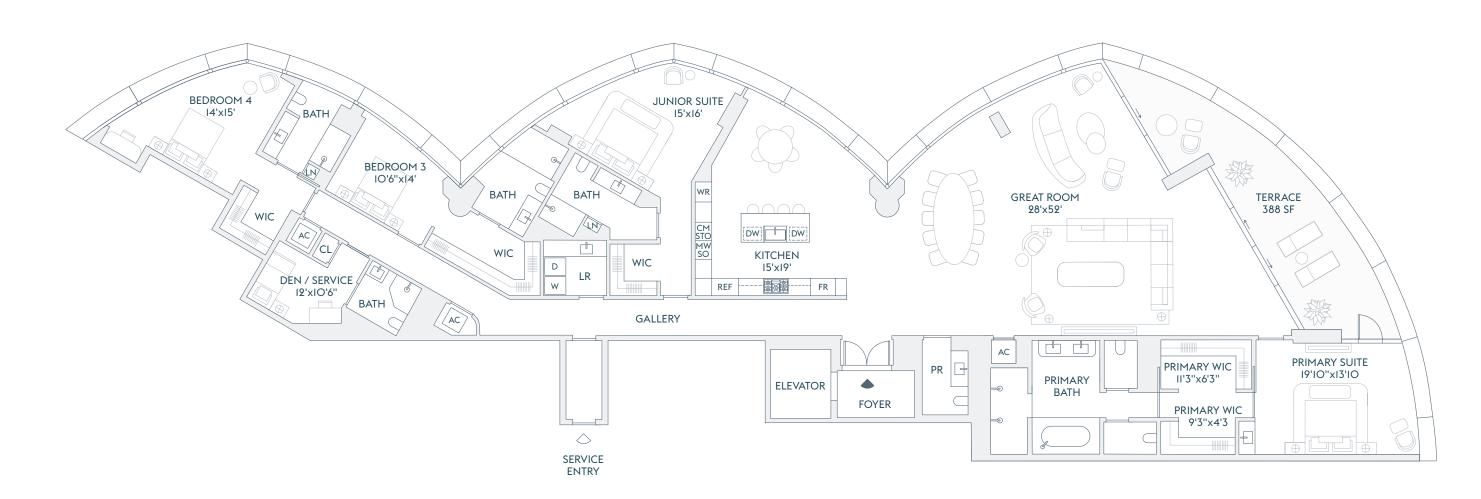
4 BEDROOMS 5 BATHROOMS POWDER ROOM DEN / SERVICE INTERIOR 4,810 SF | 447 SQM

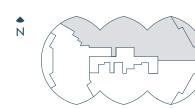
TOTAL

5,198 SF | 483 SQM

EXTERIOR 388 SF | 36 SQM







### ALTERNATE PRIMARY BEDROOM



RESIDENCE

FLOOR

3

2

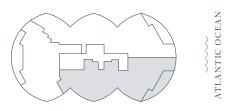
4 BEDROOMS 5 BATHROOMS POWDER ROOM DEN / SERVICE INTERIOR 4,215 SF | 392 SQM TOTAL

4,603 SF | 428 SQM

EXTERIOR 388 SF | 36 SQM

**SERVICE ENTRY**  $\Diamond$ PRIMARY WIC 18'11"x5' **FOYER PRIMARY ELEVATOR** BATH WIC PRIMARY SUITE BATH DEN / 7'6"x5'5" SERVICE 18'x14' **GALLERY** MW CM SO STO KITCHEN 16'x18' **GREAT ROOM** TERRACE BATH 388 SF BEDROOM 4 BEDROOM 3 13'x14' 10'8"x14'6" BEDROOM 2 \_l3'xl3'4" BATH







RESIDENCE

FLOOR

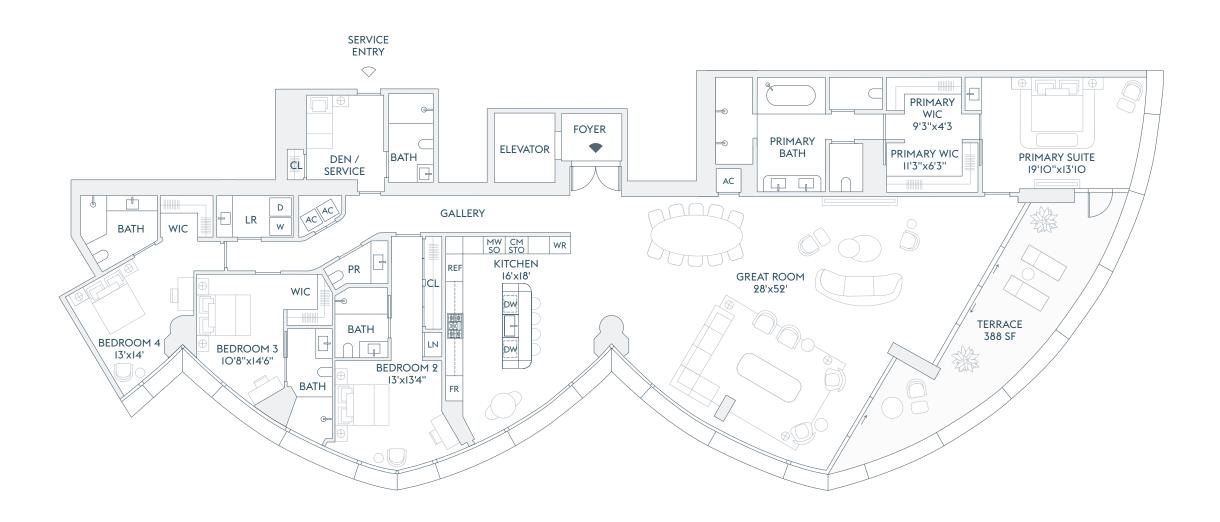
B

2

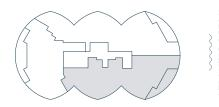
4 BEDROOMS 5 BATHROOMS POWDER ROOM DEN / SERVICE INTERIOR 4,215 SF | 392 SQM TOTAL

4,603 SF | 428 SQM

EXTERIOR 388 SF | 36 SQM







# ALTERNATE PRIMARY BEDROOM



FLOORS

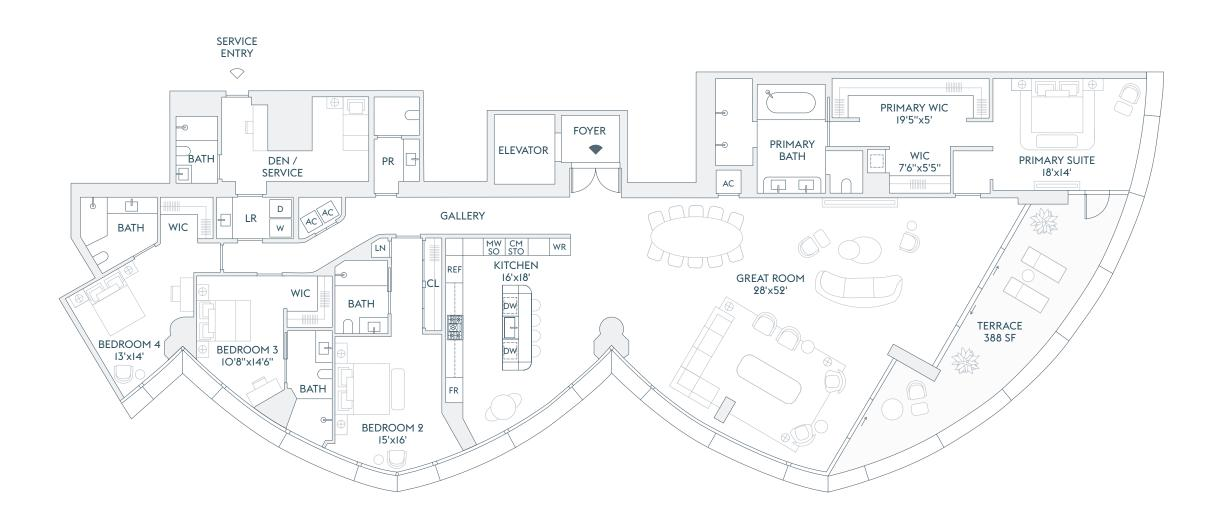
4 BEDROOMS 5 BATHROOMS POWDER ROOM DEN / SERVICE

INTERIOR 4,358 SF | 405 SQM TOTAL

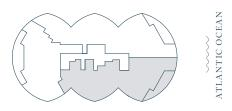
4,746 SF | 441 SQM

EXTERIOR 388 SF | 36 SQM

BAL HARBOUR









FLOORS

4 BEDROOMS 5 BATHROOMS POWDER ROOM DEN / SERVICE

INTERIOR 4,358 SF | 405 SQM TOTAL

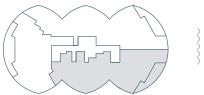
4,746 SF | 441 SQM

EXTERIOR 388 SF | 36 SQM

BAL HARBOUR

SERVICE **ENTRY**  $\bigcirc$ PRIMARY WIC 9'3"x4'3 **FOYER** PRIMARY ELEVATOR PRIMARY WIC **BATH** BATH PRIMARY SUITE DEN / PR 11'3"x6'3" 19'10"x13'10 SERVICE **GALLERY** BATH KITCHEN REF 16'x18' BATH TERRACE 388 SF BEDROOM 4 BEDROOM 3 13'x14' 10'8"x14'6" **BATH** BEDROOM 2 15'x16'





# ALTERNATE PRIMARY BEDROOM



RESIDENCE

FLOOR

C

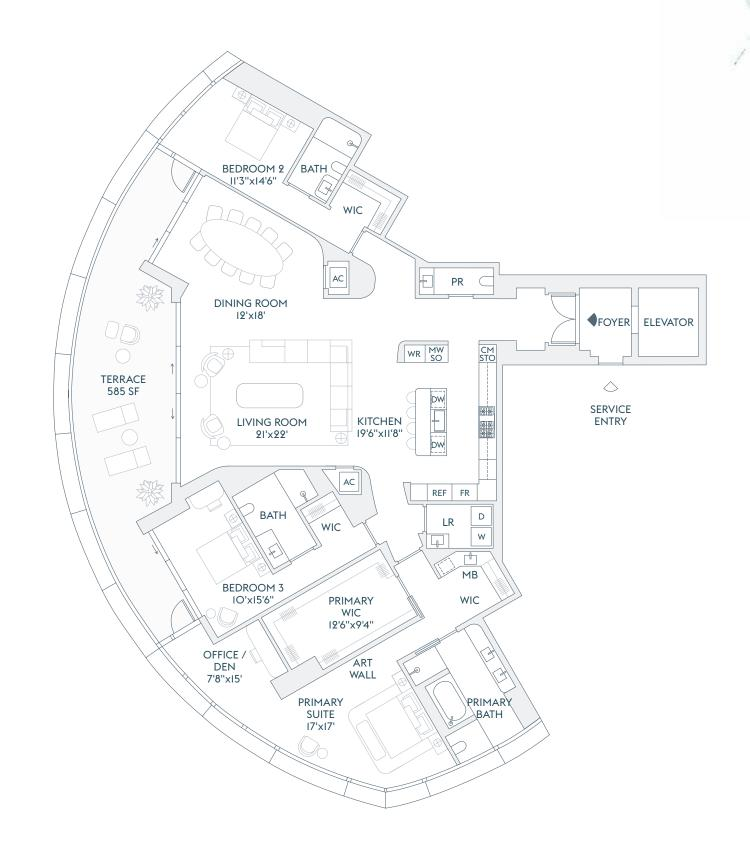
2

3 BEDROOMS 3 BATHROOMS POWDER ROOM

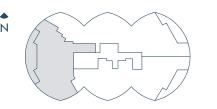
INTERIOR 3,284 SF | 305 SQM

EXTERIOR 585 SF | 54 SQM

TOTAL 3,869 SF | 359 SQM









RESIDENCE

FLOORS

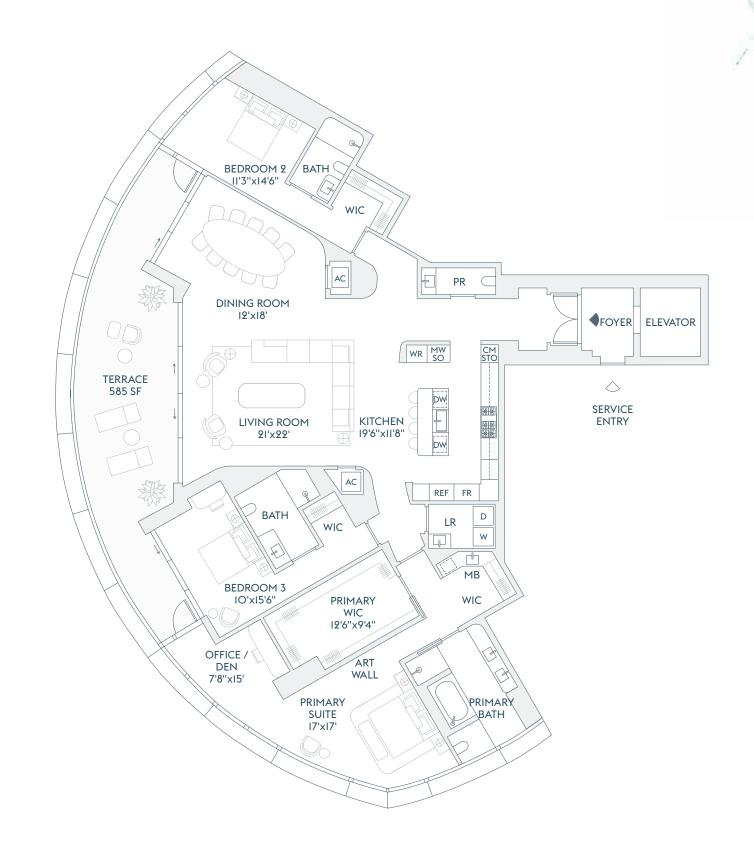
C 3-17

3 BEDROOMS 3 BATHROOMS POWDER ROOM

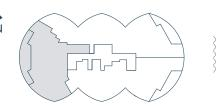
INTERIOR 3,297 SF | 306 SQM

EXTERIOR 585 SF | 54 SQM

TOTAL 3,882 SF | 361 SQM







RIVAGE

RESIDENCE

FLOORS

A 18-21

4 BEDROOMS 6 BATHROOMS POWDER ROOM

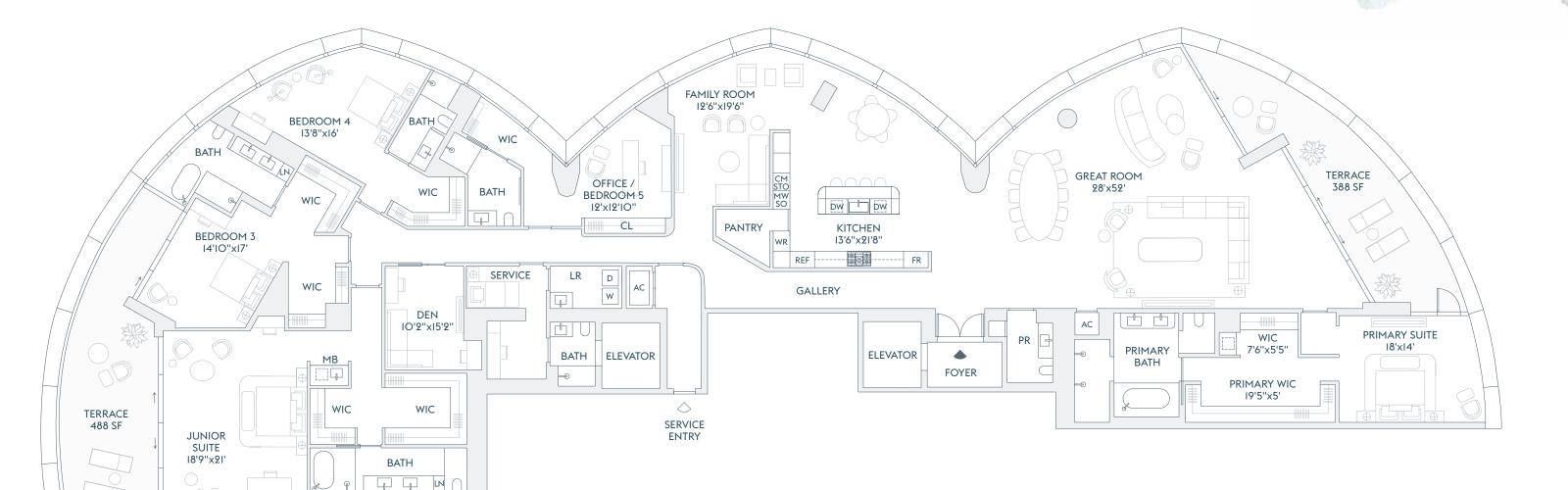
OFFICE / BEDROOM

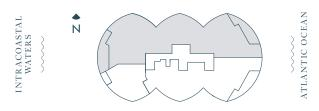
INTERIOR 6,655 SF | 618 SQM TOTAL7,531 SF | 700 SQM

EXTERIOR 876 SF | 81 SQM

FAMILY ROOM DEN SERVICE

BAL HARBOUR





RIVAGE

BAL HARBOUR

RESIDENCE

FLOORS

A 18-21

4 BEDROOMS 6 BATHROOMS

6,655 SF | 618 SQM POWDER ROOM

OFFICE / BEDROOM FAMILY ROOM DEN

SERVICE

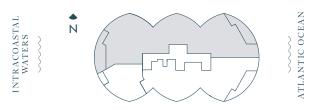
TOTAL

7,531 SF | 700 SQM

EXTERIOR 876 SF | 81 SQM

INTERIOR

**FAMILY ROOM** 12'6"x19'6" BEDROOM 4 BATH 13'8"x16' WIC **BATH** TERRACE **GREAT ROOM** CM STO MW OFFICE / 388 SF 28'x52' WIC **BATH** BEDROOM 5 DW DW 12'x12'10" CL PANTRY KITCHEN BEDROOM 3 13'6"x21'8" 14'10"x17' REF **SERVICE** LR D **GALLERY** W DEN AC 10'2"x15'2' PRIMARY WIC PRIMARY SUITE 19'10"x13'10 11'3"x6'3" **PRIMARY ELEVATOR** BATH ELEVATOR **BATH FOYER** PRIMARY WIC 9'3"x4'3  $\triangle$ WIC WIC TERRACE SERVICE 488 SF **JUNIOR ENTRY** SUITE



18'9"x21'

**BATH** 

### ALTERNATE PRIMARY BEDROOM



FLOORS

B 18-21

4 BEDROOMS 6 BATHROOMS

6 BATHROOMS
POWDER ROOM

OFFICE / BEDROOM FAMILY ROOM SERVICE INTERIOR

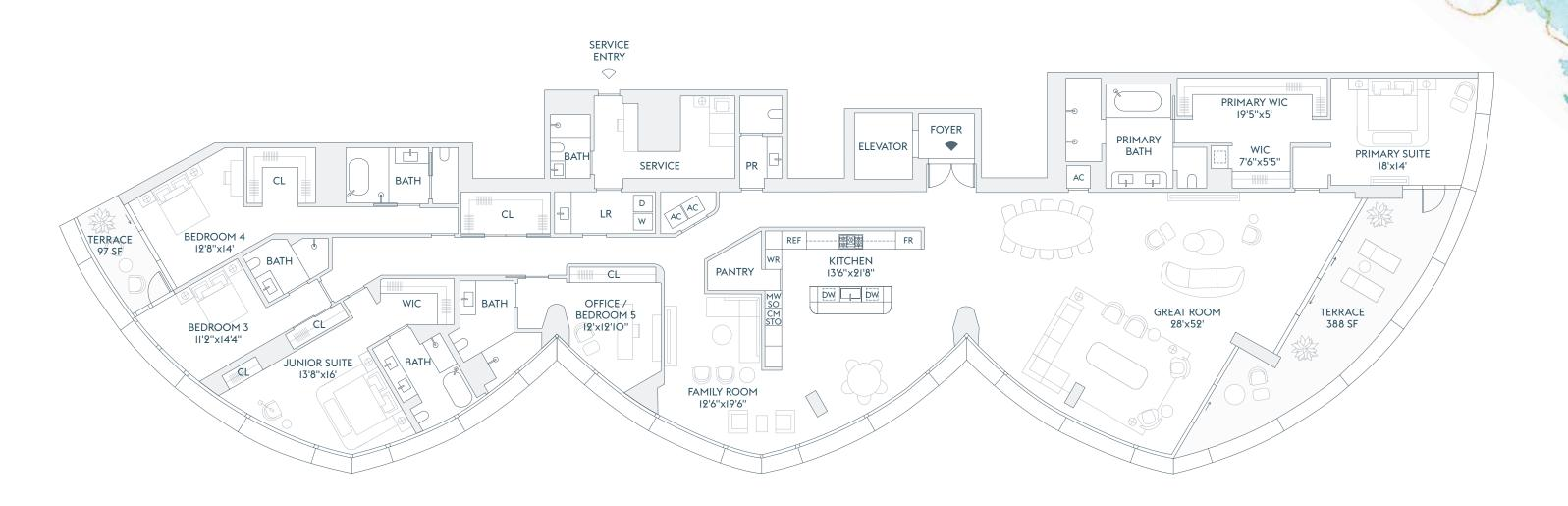
EXTERIOR

485 SF | 45 SQM

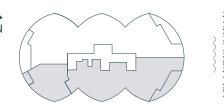
TOTAL

5,810 SF | 540 SQM 6,295 SF | 585 SQM

BAL HARBOUR









RESIDENCE

FLOORS

B 18-21

4 BEDROOMS 6 BATHROOMS

6 BATHROOMS POWDER ROOM

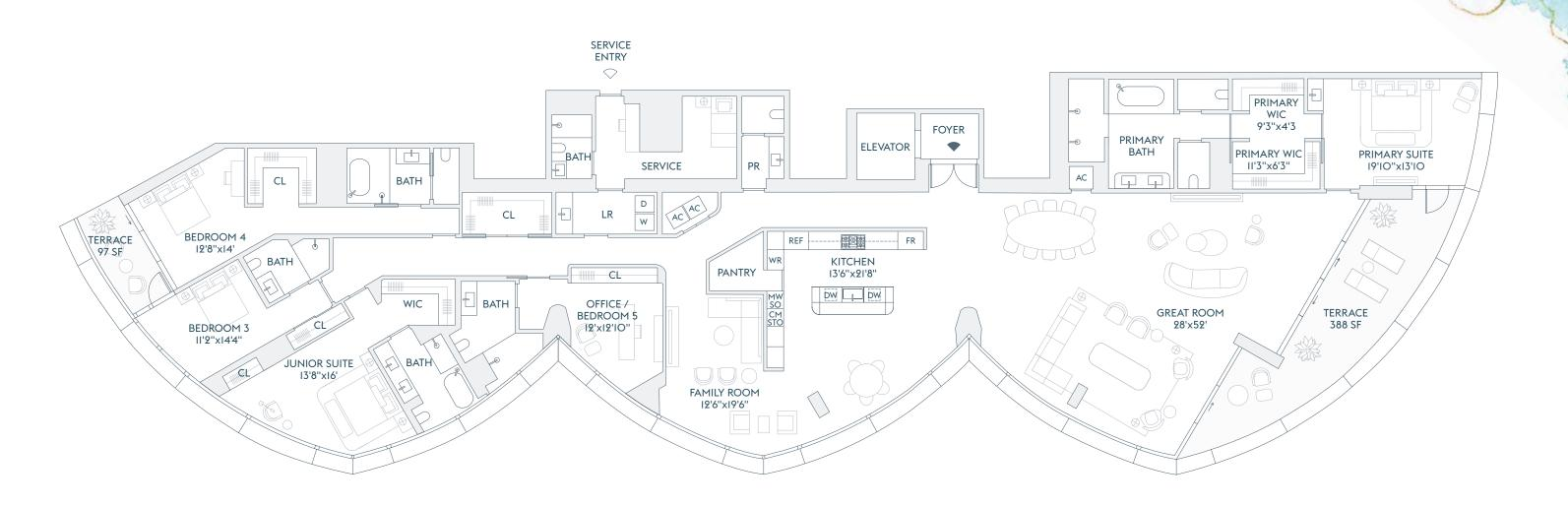
OFFICE / BEDROOM FAMILY ROOM SERVICE TOTAL

6,295 SF | 585 SQM

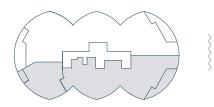
EXTERIOR 485 SF | 45 SQM

5,810 SF | 540 SQM

INTERIOR







### ALTERNATE PRIMARY BEDROOM