

CIPRIANI RESIDENCES MIAMI, 1420 SOUTH MIAMI AVE

Exclusive Sales and Marketing By Fortune Development Sales



ORAL REPRESENTATIONS CANNOT BE RELIED UPON AS CORRECTLY STATING THE REPRESENTATIONS OF THE DEVELOPER. FOR CORRECT REPRESENTATIONS, MAKE REFERENCE TO THIS BROCHURE AND TO THE DOCUMENTS REQUIRED BY SECTION 718.503, FLORIDA STATUTES, TO BE FURNISHED BY A DEVELOPER TO A BUYER OR LESSEE. These materials are not intended to be an offer to sell, or solicitation to buy a unit in the condominium. Such an offering shall only be made pursuant to the prospectus or in the applicable purchase agreement. In no event shall any solicitation, offer or sale of a unit in the condominium be made in, or to residents of, any state or country in which such activity would be unlawful. This project is being developed by M-1420 S Miami Acquisitions CP, LLC, a Delaware limited liability company, which was formed solely for such purpose. Mast Capital Inc. and Cipriani USA Inc. (and their affiliates) are not the developer of this project.





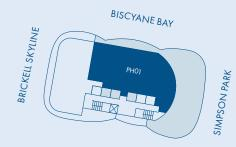
## TRADIZIONALE

LEVEL 79

4 Bedrooms
5 Bathrooms
1 Powder Room
Infinity Pool
Service Quarters
Home Theater
Private Elevators
Summer Kitchen

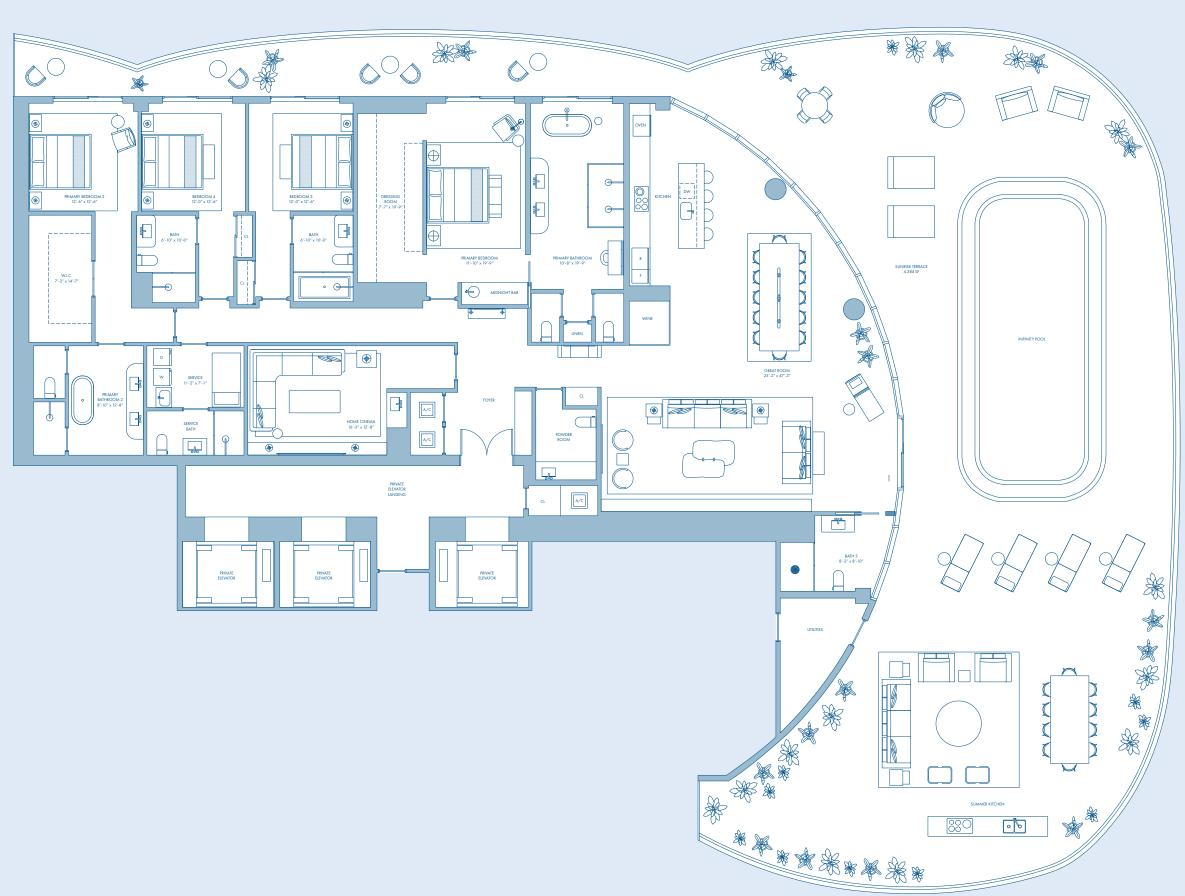
5,060 sq. ft. / 470 sq. m.

TERRACE AREA
4,349 SQ. FT. / 404 SQ. M.





NOT TO SCALE



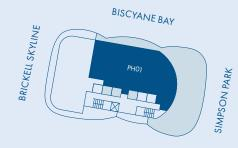
## CONTEMPORANEO

LEVEL 79

4 Bedrooms
5 Bathrooms
1 Powder Room
Infinity Pool
Service Quarters
Home Theater
Private Elevators
Summer Kitchen

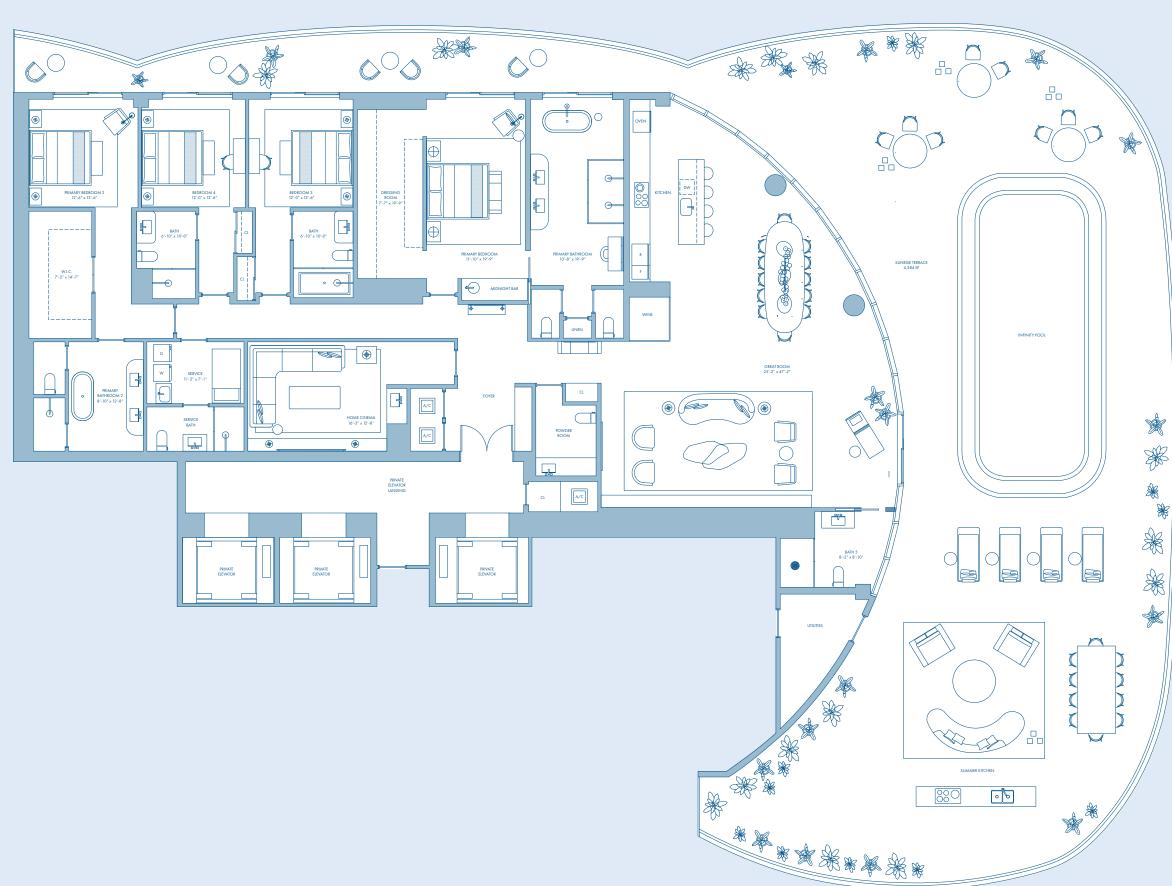
5,060 sq. ft. / 470 sq. m.

TERRACE AREA
4,349 SQ. FT. / 404 SQ. M.





NOT TO SCALE



## TRADIZIONALE

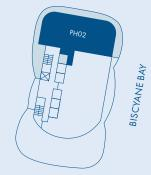
LEVEL 79-81

3 Bedrooms
3 Bathrooms
1 Powder Room
Service Quarters
Private Elevator

3,386 SQ. FT. / 315 SQ. M.

1,373 SQ. FT. / 128 SQ. M.

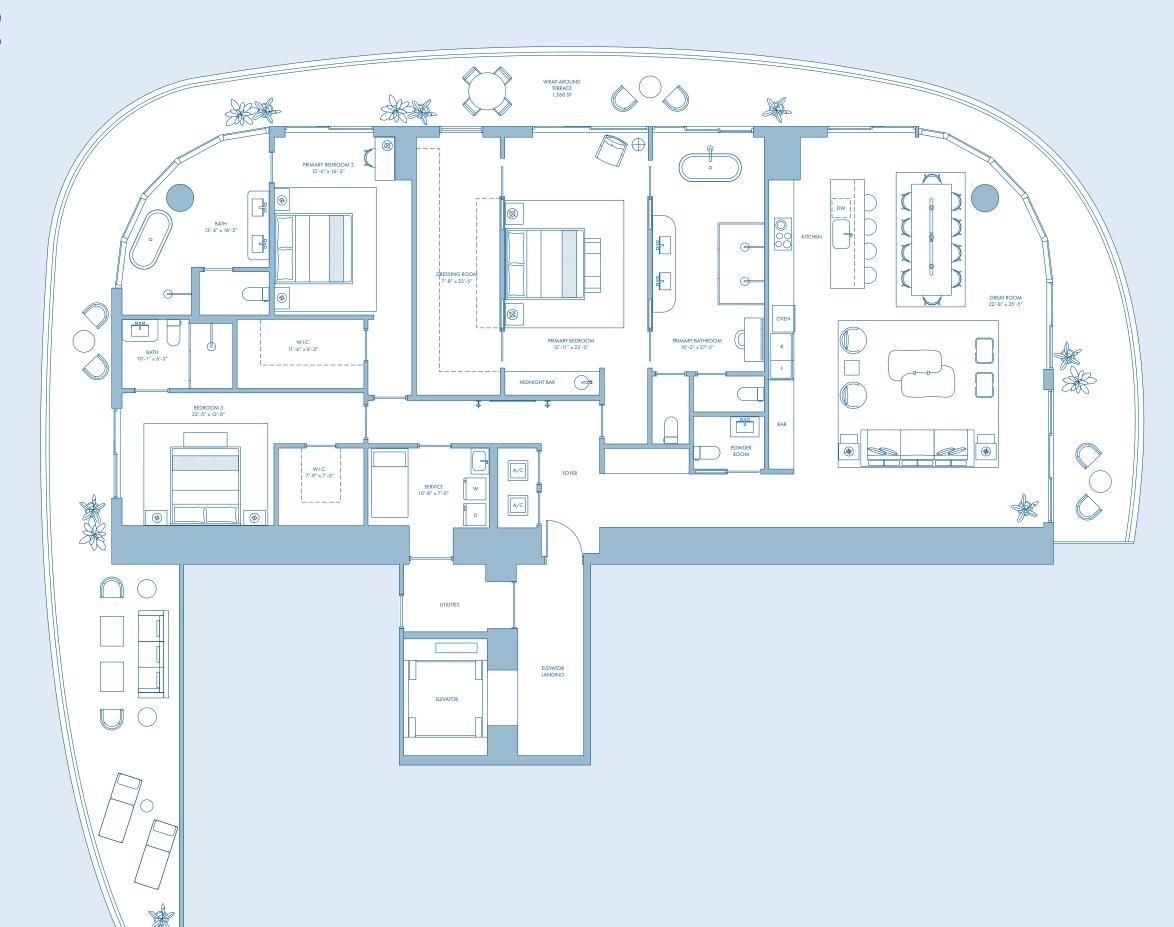
#### BRICKELL SKYLINE



SIMPSON PARK



NOT TO SCALE



## CONTEMPORANEO

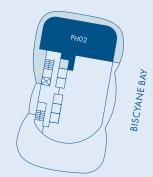
LEVEL 79-81

3 Bedrooms
3 Bathrooms
1 Powder Room
Service Quarters
Private Elevator

3,386 SQ. FT. / 315 SQ. M.

1,373 SQ. FT. / 128 SQ. M.

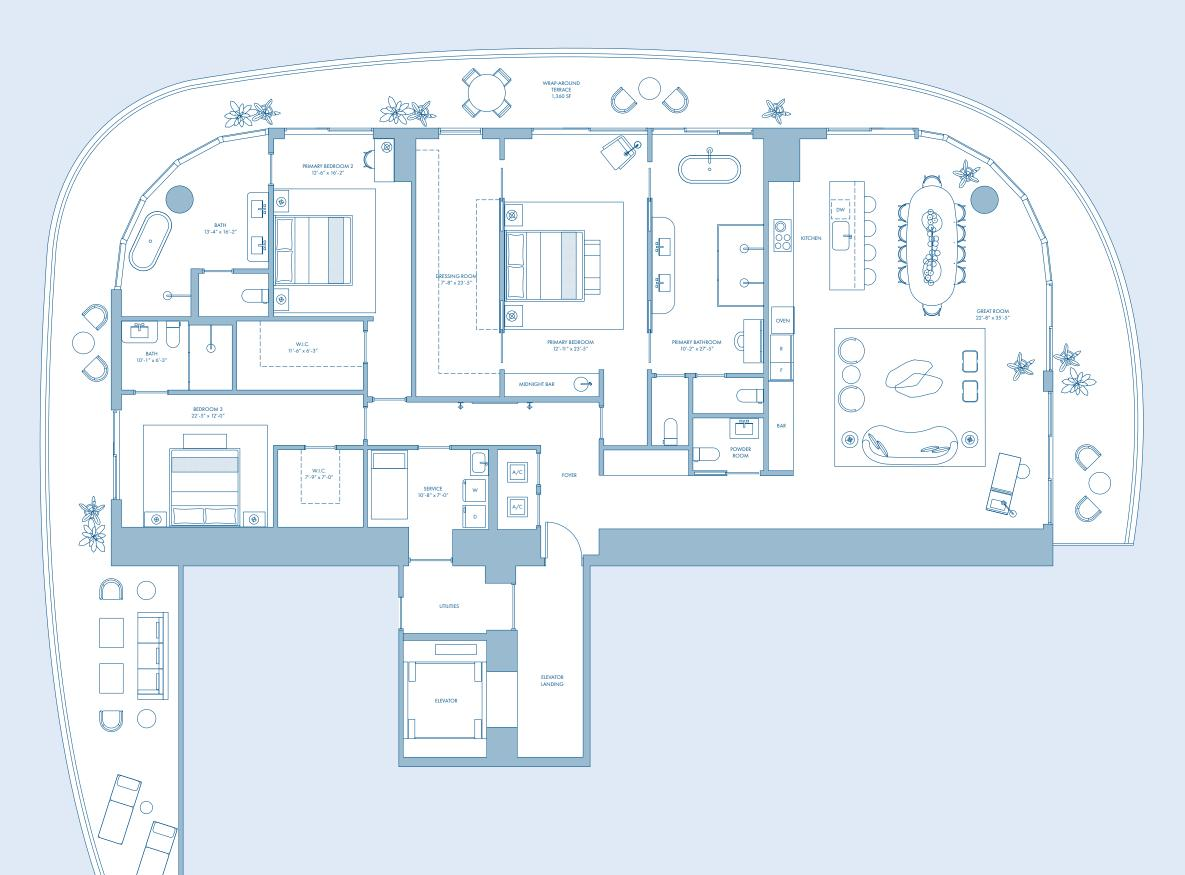
#### BRICKELL SKYLINE



SIMPSON PARK



NOT TO SCALE



## TRADIZIONALE

LEVEL 80 (FIRST FLOOR)

5 Bedrooms
6 Bathrooms
1 Powder Room
Infinity Pool
Service Quarters
Game Room
Private Elevators
Summer Kitchen

INTERIOR AREA

6,093 sq. ft. / 566 sq. m.

TERRACE AREA

3,190 sq. ft. / 296 sq. m.

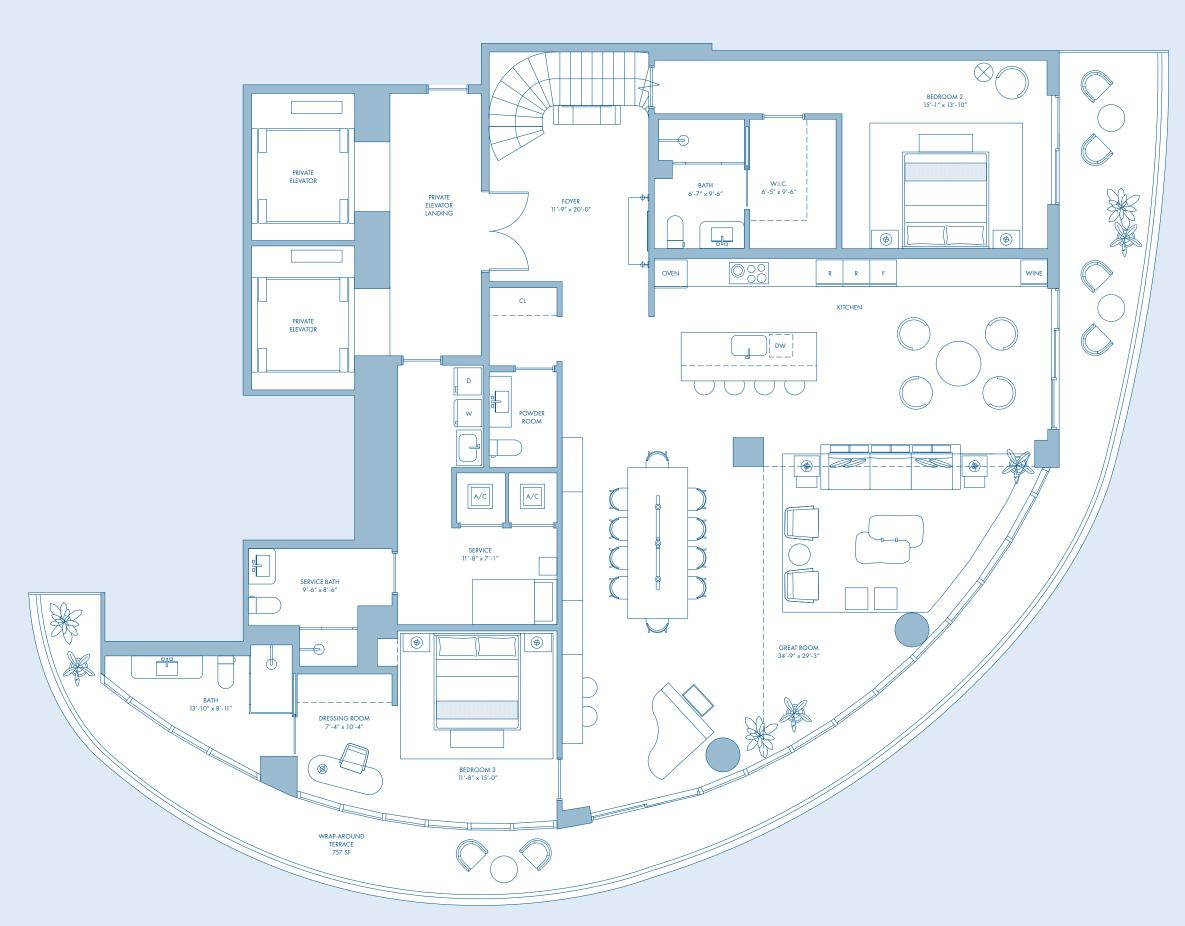
#### BRICKELL SKYLINE



SIMPSON PARK



NOT TO SCALE



## TRADIZIONALE

LEVEL 81 (SECOND FLOOR)

5 Bedrooms
6 Bathrooms
1 Powder Room
Infinity Pool
Service Quarters
Game Room
Private Elevators
Summer Kitchen

6,093 SQ. FT. / 566 SQ. M.

TERRACE AREA 3,190 SQ. FT. / 296 SQ. M.

### BRICKELL SKYLINE



SIMPSON PARK



NOT TO SCALE



## TRADIZIONALE

LEVEL 82 (THIRD FLOOR)

5 Bedrooms
6 Bathrooms
1 Powder Room
Infinity Pool
Service Quarters
Game Room
Private Elevators
Summer Kitchen

INTERIOR AREA

6,093 sq. ft. / 566 sq. m.

TERRACE AREA

3,190 sq. ft. / 296 sq. m.

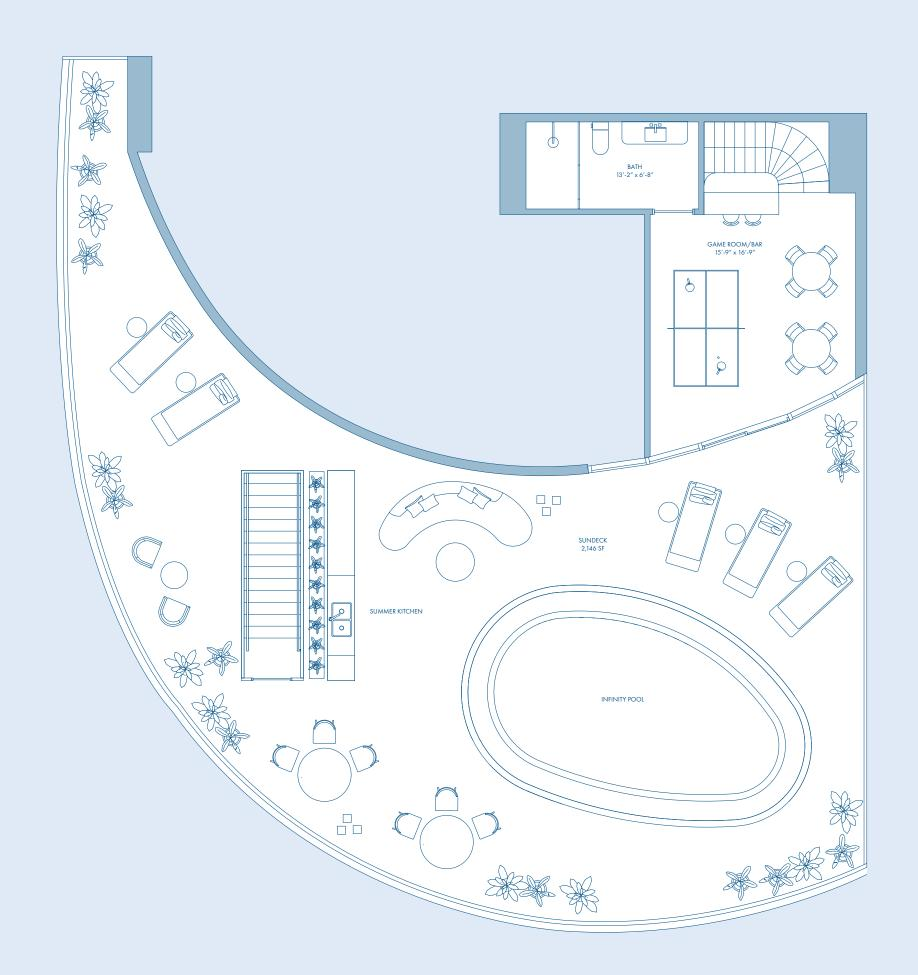
### BRICKELL SKYLINE



SIMPSON PARK



NOT TO SCALE



## CONTEMPORANEO

LEVEL 80 (FIRST FLOOR)

5 Bedrooms
6 Bathrooms
1 Powder Room
Infinity Pool
Service Quarters
Game Room
Private Elevators
Summer Kitchen

INTERIOR AREA

6,093 sq. ft. / 566 sq. m.

TERRACE AREA

3,190 sq. ft. / 296 sq. m.

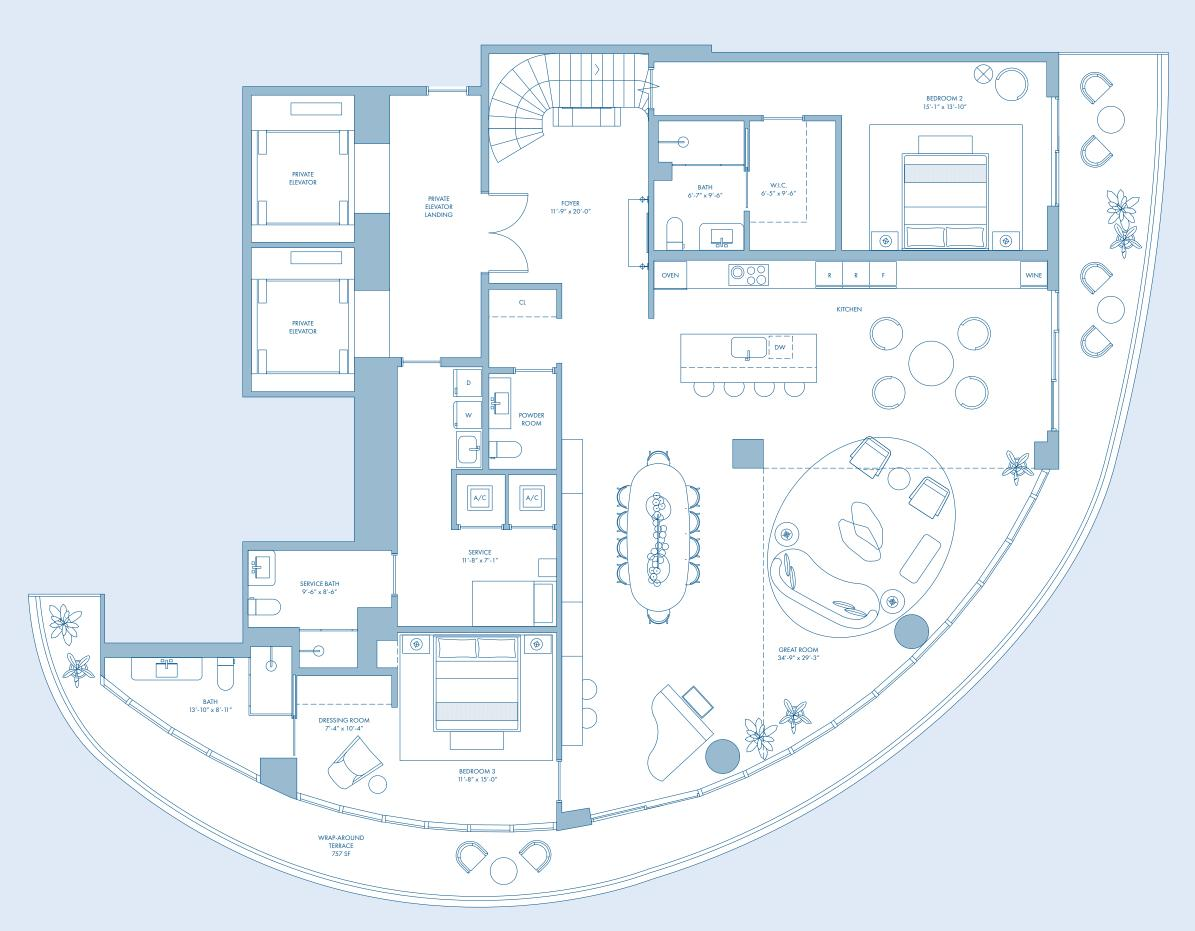
#### BRICKELL SKYLINE



SIMPSON PARK



NOT TO SCALE



## CONTEMPORANEO

LEVEL 81 (SECOND FLOOR)

5 Bedrooms
6 Bathrooms
1 Powder Room
Infinity Pool
Service Quarters
Game Room
Private Elevators
Summer Kitchen

INTERIOR AREA

6,093 sq. ft. / 566 sq. m.

TERRACE AREA

3,190 sq. ft. / 296 sq. m.

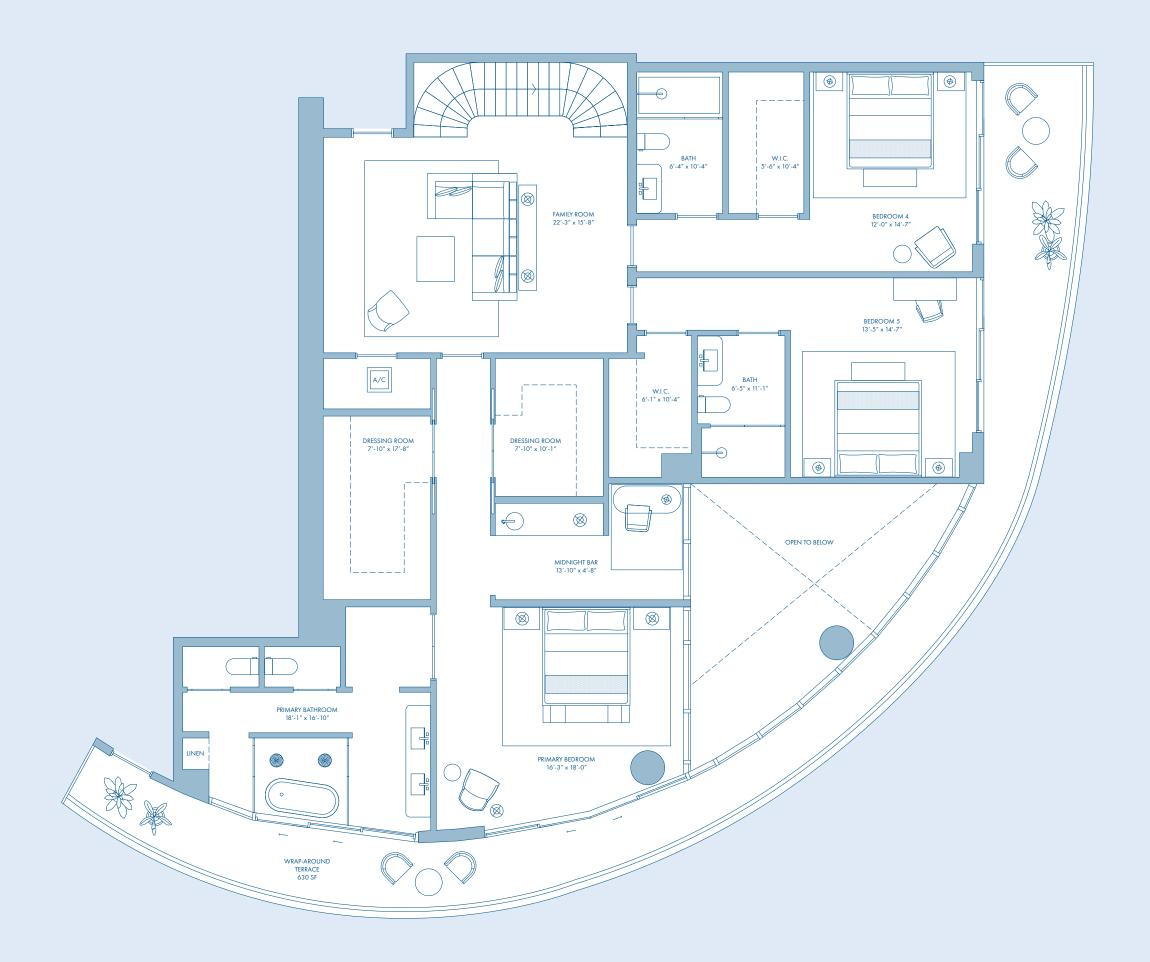
### BRICKELL SKYLINE



SIMPSON PARK



NOT TO SCALE



## CONTEMPORANEO

LEVEL 82 (THIRD FLOOR)

5 Bedrooms
6 Bathrooms
1 Powder Room
Infinity Pool
Service Quarters
Game Room
Private Elevators
Summer Kitchen

INTERIOR AREA

6,093 sq. ft. / 566 sq. m.

TERRACE AREA

3,190 sq. ft. / 296 sq. m.

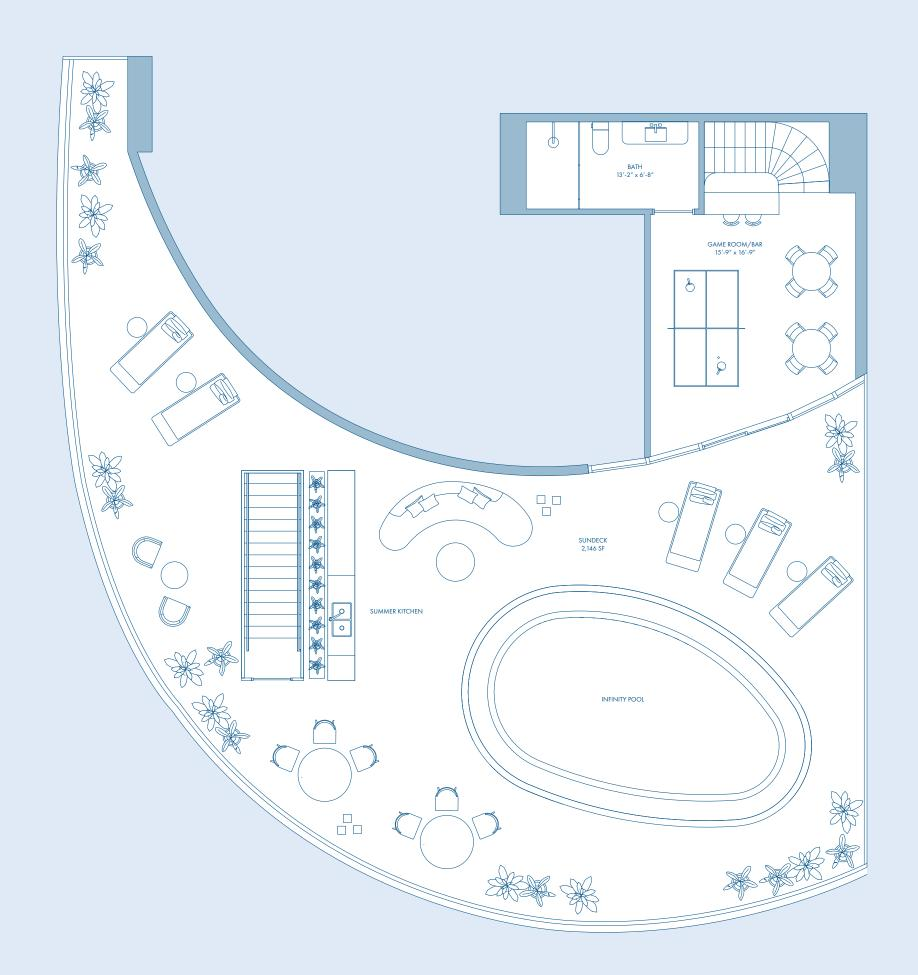
### BRICKELL SKYLINE



SIMPSON PARK



NOT TO SCALE



### TRADIZIONALE

LEVEL 80 (FIRST FLOOR)

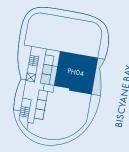
4 Bedrooms
4 Bathrooms
1 Powder Room
Infinity Pool
Home Theater
Wellness Room
Private Elevators

Summer Kitchen

5,062 SQ. FT. / 470 SQ. M.

1,810 sq. ft. / 168 sq. m.

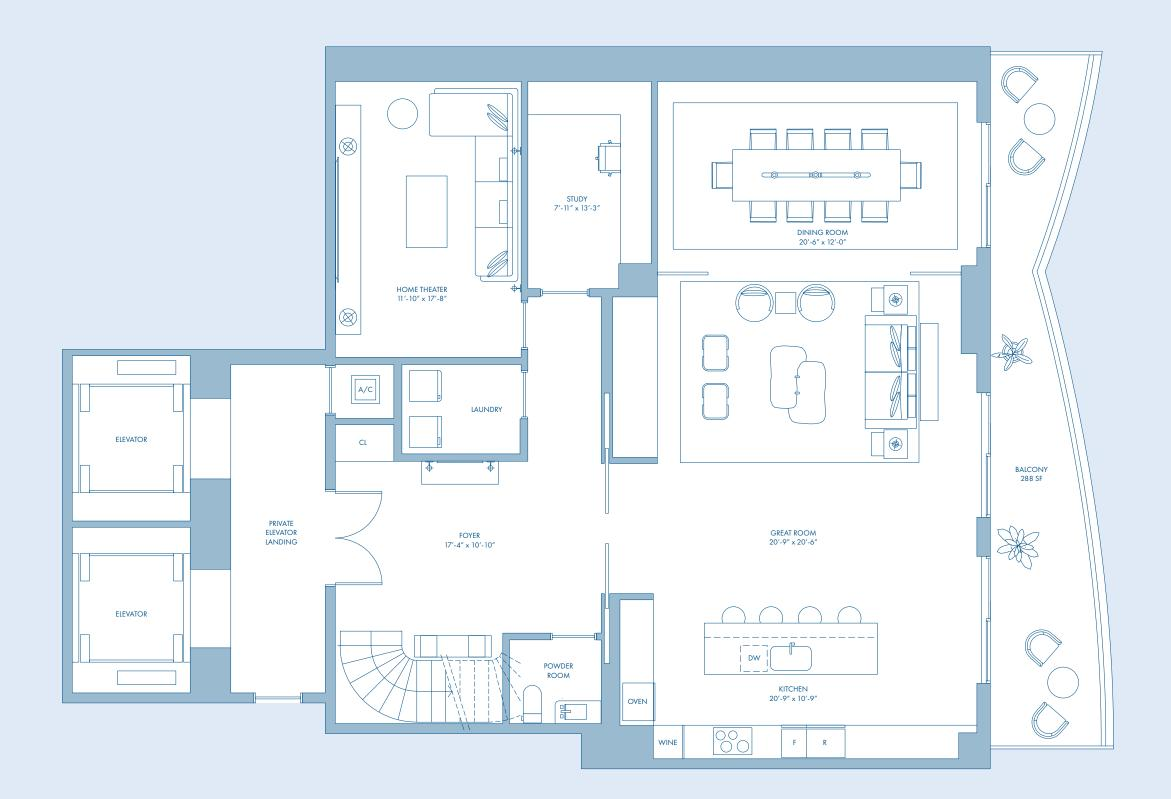




SIMPSON PARK



NOT TO SCALE



### TRADIZIONALE

LEVEL 81 (SECOND FLOOR)

4 Bedrooms

4 Bathrooms

1 Powder Room

Infinity Pool

Home Theater Wellness Room

**Private Elevators** 

Summer Kitchen

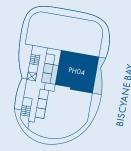
INTERIOR AREA

5,062 sq. ft. / 470 sq. m.

TERRACE AREA

1,810 sq. ft. / 168 sq. m.

#### BRICKELL SKYLINE



SIMPSON PARK



NOT TO SCALE



## TRADIZIONALE

LEVEL 82 (THIRD FLOOR)

4 Bedrooms
4 Bathrooms
1 Powder Room
Infinity Pool
Home Theater
Wellness Room
Private Elevators
Summer Kitchen

INTERIOR AREA

5,062 sq. ft. / 470 sq. m.

TERRACE AREA

1,810 sq. ft. / 168 sq. m.

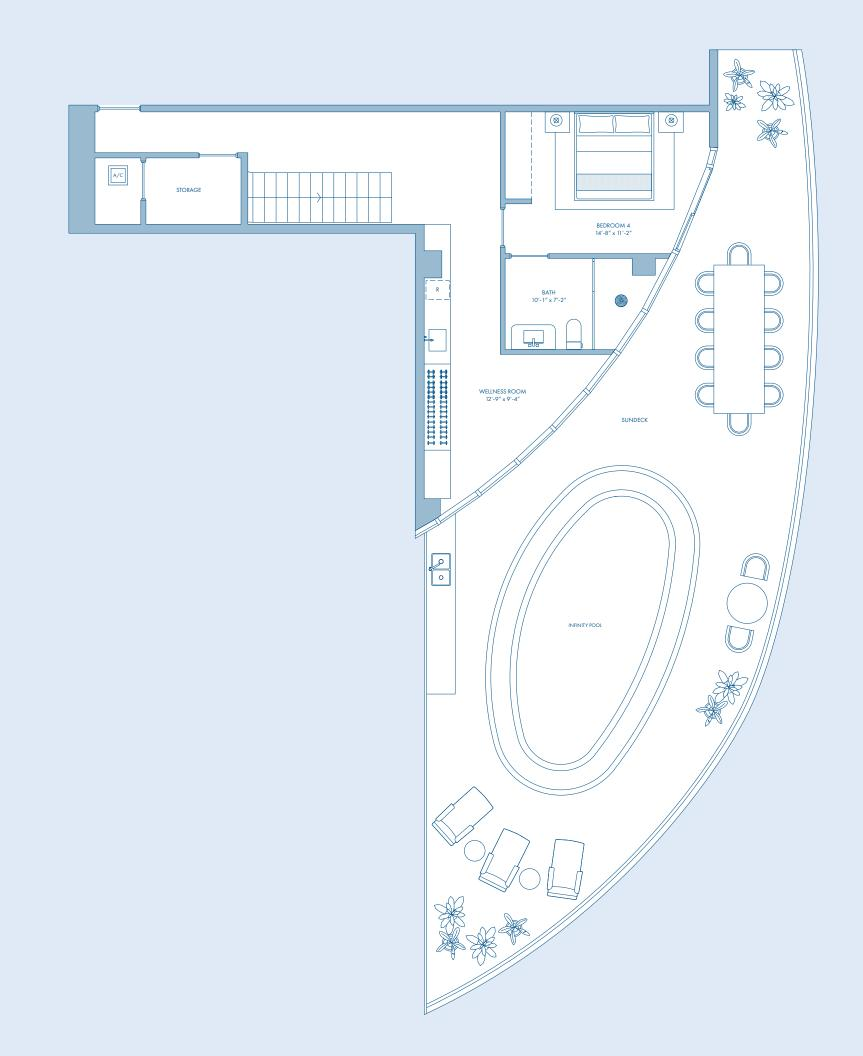
### BRICKELL SKYLINE



SIMPSON PARK



NOT TO SCALE



## CONTEMPORANEO

LEVEL 80 (FIRST FLOOR)

4 Bedrooms

4 Bathrooms

1 Powder Room Infinity Pool Home Theater

Wellness Room Private Elevators

Summer Kitchen

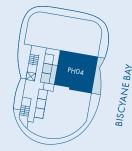
INTERIOR AREA

5,062 sq. ft. / 470 sq. m.

TERRACE AREA

1,810 sq. ft. / 168 sq. m.

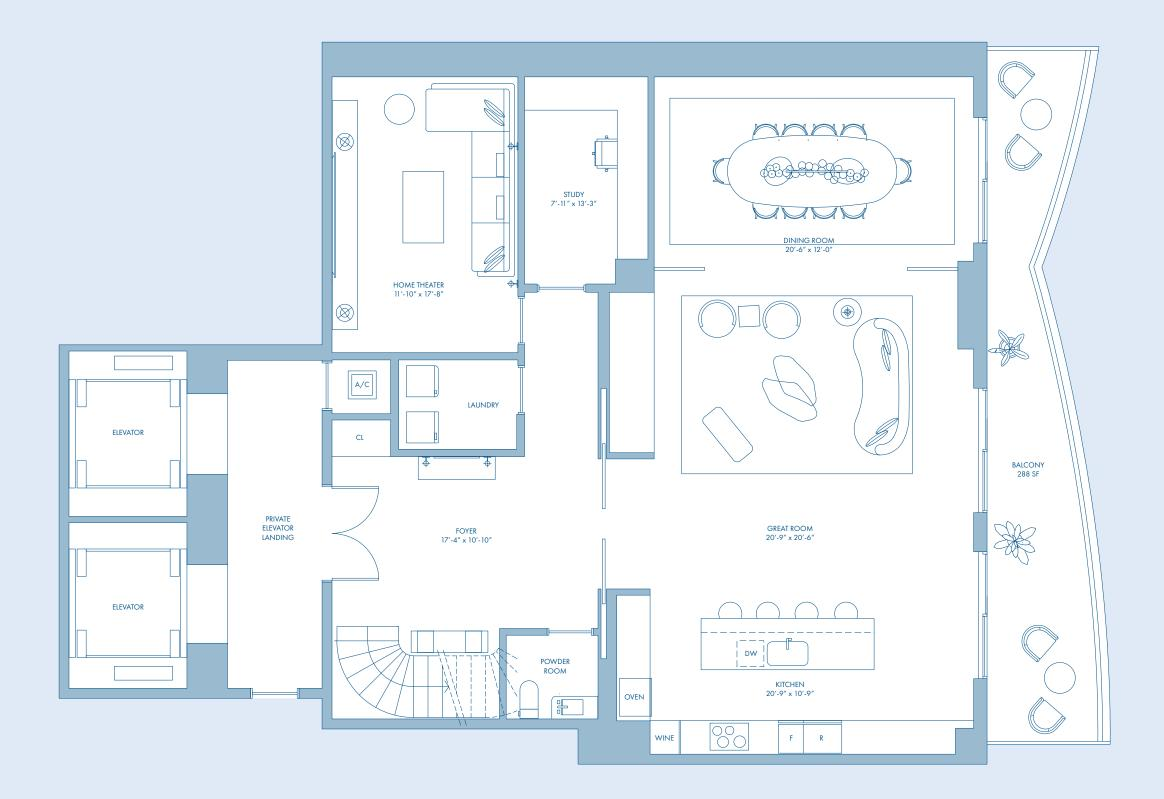
#### BRICKELL SKYLINE



SIMPSON PARK



NOT TO SCALE



## CONTEMPORANEO

LEVEL 81 (SECOND FLOOR)

4 Bedrooms

4 Bathrooms

1 Powder Room

Infinity Pool

Home Theater

Wellness Room

**Private Elevators** 

Summer Kitchen

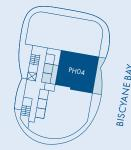
INTERIOR AREA

5,062 sq. ft. / 470 sq. m.

TERRACE AREA

1,810 sq. ft. / 168 sq. m.

### BRICKELL SKYLINE



SIMPSON PARK



NOT TO SCALE



## CONTEMPORANEO

LEVEL 82 (THIRD FLOOR)

4 Bedrooms
4 Bathrooms
1 Powder Room
Infinity Pool
Home Theater
Wellness Room
Private Elevators
Summer Kitchen

INTERIOR AREA

5,062 sq. ft. / 470 sq. m.

TERRACE AREA

1,810 sq. ft. / 168 sq. m.

#### BRICKELL SKYLINE



SIMPSON PARK



NOT TO SCALE

